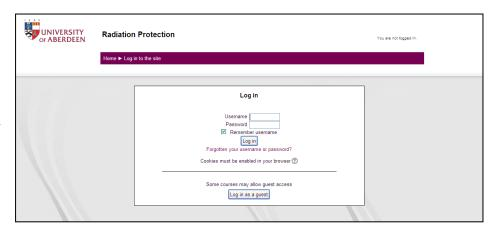
Using the University of Aberdeen Radiation Protection E-Learning

Step 1: Go to https://www.abdn.ac.uk/medical/radiationprotection/login/

Step 2: Login

This is the first screen you'll be presented with.

Simply use your normal University IT username and password to log into the course.



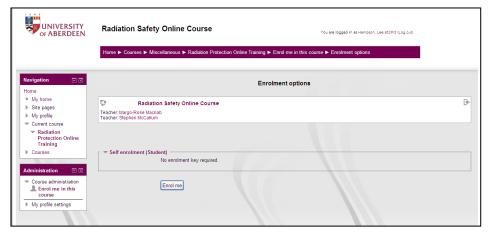
Step 3: Select Course

Click here to select the course



Step 5

If this is your first time doing the course you will need to click Enrol Me

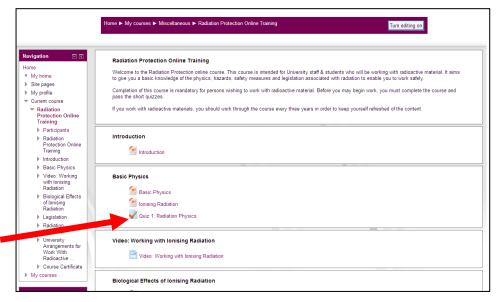


Step 4: Use the course

Once you've logged into the course, you simply need to view the lessons and take the quizzes.

Click on the lessons and quizzes to open them. Lessons will open in a new window, and your computer will need Microsoft PowerPoint installed to view them.

There is also a video to watch so ensure you are using a PC with speakers or have headphones.



Using the Quizzes

Selecting a quiz will take you to an information screen.

To start the quiz, click the button

The quizzes are multiple-choice. Read the question and select the answer(s). Answer questions carefully, as you only get two attempts.

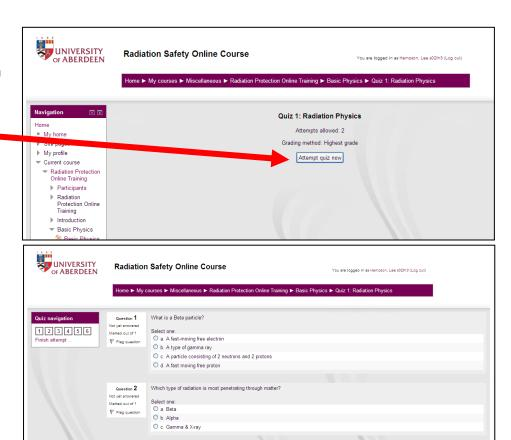
Some questions will require you to select multiple answers – these have square "tick boxes".

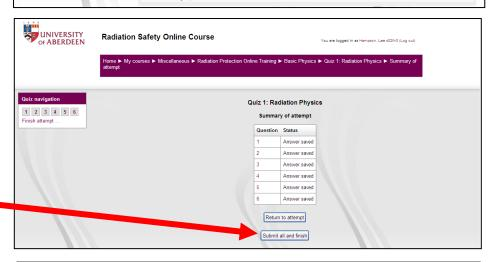
Other questions only have one correct answer. These have circular "radio buttons" next to the questions.

Once you have finished click *Next* at the bottom of the page

Once the quiz is complete, click Submit and Finish.

Once you have submitted your answers, you'll be shown your score and the correct answers to any questions you got wrong. You are allowed two attempts at each quiz: the pass mark is set at 70%. Once you are happy click *Finish Review* at the bottom



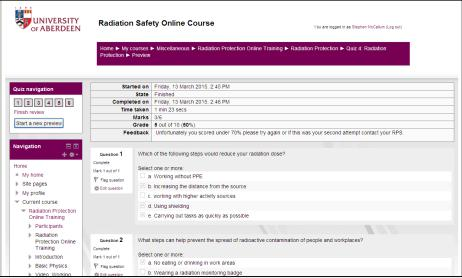


What material would you use to shield Phosphorous-32, which emits a 1.71MeV Beta particle'

Question 3 Not yet answered

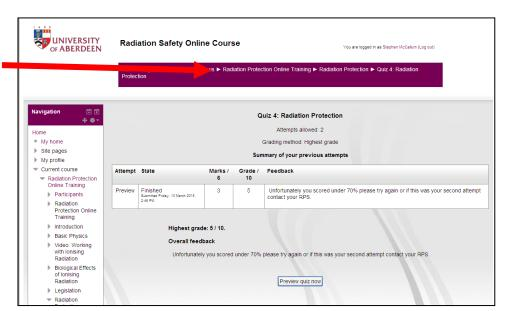
Marked out of 1

O b. Lead



Go back to the course by clicking the course title at the top

Now work your way through all the lessons and quizzes to complete the course.



Once completed, you will be able to generate a certificate as evidence of your training. You will need to show this to your RPS when applying for a user account on the iso-inventory system.

